How to dispose of bulky waste



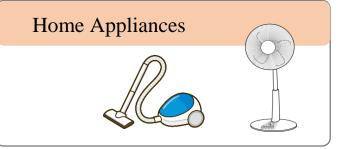
Rules and manners for serving

- ◆ Up to 2 pieces per time.
- ◆ Once every two weeks.. (Collection Calendar: 粗大
- ◆ Please put one designated bulky waste sticker on each piece and dispose of it.
- ◆ Please be sure to write your "full name" on the sticker in the space after <氏名>. (ex. <氏名> "John Smith")
- ◆ The maximum length is 150 cm (width) x 100 cm (height) x 300 cm (length).



Bulky waste sticker
sodai gomi shiiru
粗大ごみシール

What you can get out



Heater (from stove)



Be sure to drain the kerosene and put it out.











Musical instruments



Caution

If you have a large amount of bulky waste from a move or cleanup, bring it directly to the Nishi-Harima Cleaning Center.

Please inquire at the store where you bought the product

Televisions, air conditioners, refrigerators, freezers, washing machines, clothes dryers, computer units, and displays are recycled by the manufacturer and cannot be put out.



How to Separate and Dispose of Household Garbage

Requests for garbage disposal



Time	Please put out your garbage by 8:30 a.m. on the collection day
	<the collect="" day="" garbage="" you="" your="">.</the>
Collection	Garbage should be put out on the collection day set for each
days	type of garbage.
	Collection dates are written on the "Collection Calendar".
	A "Collection Calendar" is available at City Hall.
How to	Please separate them properly and put them in designated bags
dispose of	for each type.
_	Bulky waste should be disposed of with a sticker.
them	Designated bags and stickers can be purchased at supermarkets
	and convenience stores.
	Designated bags and stickers should be labeled with your name.
	Please be sure to tie the bag and put it out.
Location	Please put out your garbage at the designated garbage station in
	your area.

If you have any questions, please contact City Hall

Shiso City Hall , Public Hygiene Division, Civic Life Department 671-2593

133-6, Nakabirose, Yamasaki-cho, Shiso City

Phone number: 0790-63-3506







発行:道活 事務局:兵庫県宍粟市山崎町今宿 100-3 チャリティーショップ道内 発行日:2022 年 11 月 1 日

How to Dispose of Burnable Garbage



Rules and manners for serving

- ◆ Up to 3 bags per time.
- ◆ Collected once a weeks (Collection Calendar: 可燃)
- ◆ Please dispose of them in the designated bags for burnable trash.
- ◆ Please be sure to write your "full name" on the bag in the space after <氏名>. (ex. <氏名>"John Smith")
- ◆ Please make sure that the weight of the bag (10 kg or less) fits into the designated bag and that the bag cannot be torn when lifted by hand.



Bags for burnable trash moyasu gomi no fukuro もやすごみの 袋

What you can throw away

Raw garbage

Drain food scraps well.







Paper scraps

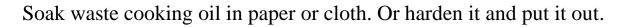


Plastic

e.g.) Hangers, buckets, wash basins, etc.

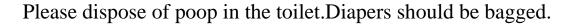


Waste cooking oil





Disposable diaper







Caution

Items that do not fit into the designated bags or weigh 10 kg or more are oversize trash.

How to dispose of non-burnable trash

Rules and manners for serving

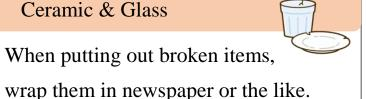
- ◆ Up to 3 bags per time.
- ◆ Collected once every 4 weeks (Collection Calendar: 不燃)
- ◆ Please dispose of them in designated bags for non-burnable trash.
- ◆ Please be sure to write your "full name" on the bag in the space after <氏名>. (ex. <氏名>"John Smith")
- ◆ Please make sure that the weight of the bag (10 kg or less) fits into the designated bag and that the bag cannot be torn when lifted by hand.



Bags for non-burnable trash moyaanai goimi no fukuro もやさないごみの 袋

What you can throw away

Ceramic & Glass



Knives, scissors, and razors

Wrap them in newspaper or the like.



Metal kitchenware

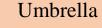
(kettles, pots, pans, etc.)



Small electrical products

(hair dryer, electřic lamp, rice cooker, toaster, etc.)



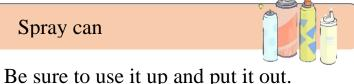








Spray can



Lighter

Be sure to use it up and put it out.



Caution

Items that do not fit into the designated bags or weigh 10 kg or more are oversize trash.



If the contents of a spray can remain in the can, it can lead to a fire accident.